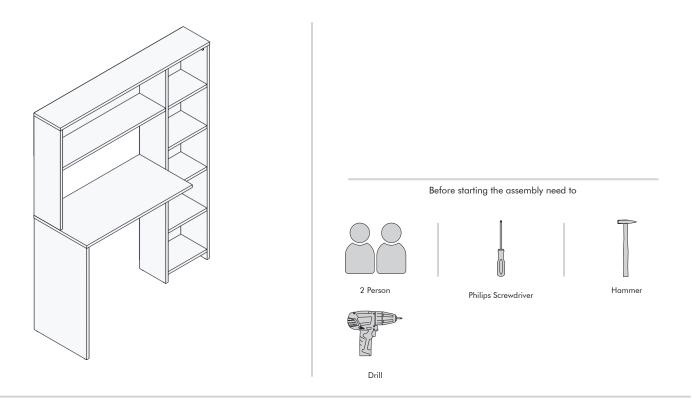
# Assembly manual



#### **Dear Customer**

This product you have purchased has been subjected to all tests and controls by us before it reaches you. However, your product may have been damaged during transportation or shipped incompletely. Therefore, it is useful to check the current product using the manual before starting the installation. If you encounter a missing or faulty object during the check, define the object using the manual and contact our company. Our officials will provide you with the object you need as soon as possible. You do not need to return the faulty product to our company.

For a successful nstallat on, please prov de the aux I ary tools ment oned above.

Before you start, clean every ex st ng tem w th a damp cloth.

After clean ng the ex st ng parts, arrange them n a su table area accord ng to the r s ze. Meanwh le, be careful not to rub aga nst each other wh le mov ng the p eces and not to h t the corner parts wh le arrang ng them.

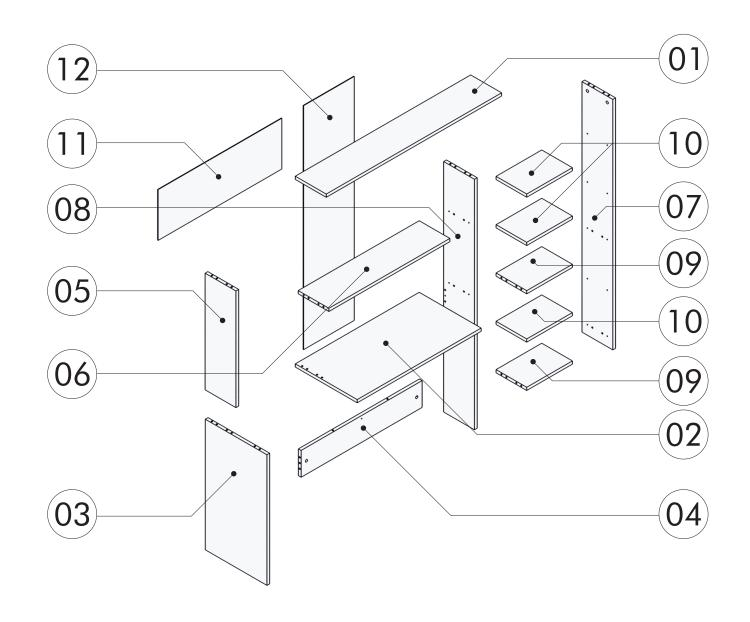
Dur ng nstallat on, carefully rev ew all steps n the manual.

After the installat on process is completed, check the integrity of all connect on points.

After the assembly, carry the product as 2 people.

Do not expose your product to d rect sunl ght. Keep away from hot and hum d env ronments. Post on your product appropr ately cons der ng these ssues. In add t on, do not load the product w th heavy loads that may cause stretch ng and do not use t outs de of ts purpose.

You can contact our company about the top cs you are cur ous about.

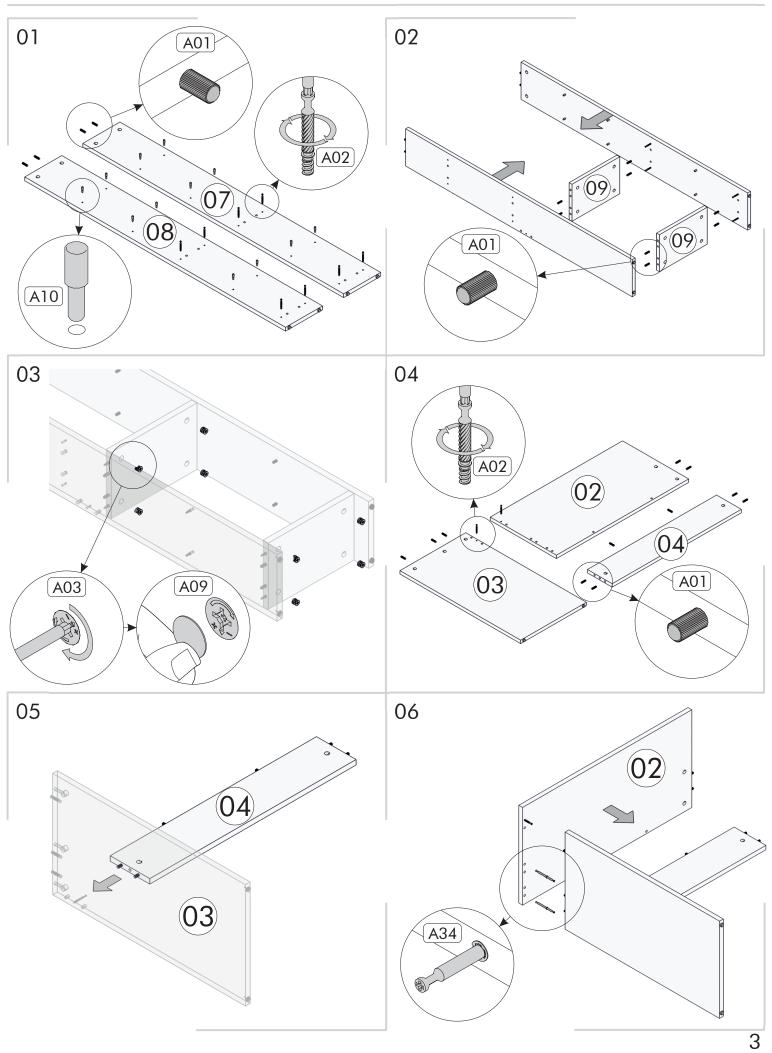


### LIST OF PART

#### LIST OF ACCESSORY

Code	Dimension	Pieces	x3 <sup>2</sup>	x23	×2	x27
01	20 x 113.2 x 1.8 cm	1				
02	40 x 80 x 1.8 cm	1				
03	39.7 x 73 x 1.8 cm	1	A01	A02	A34	A03
04	15 x 78.1 x 1.8 cm	1	×40	) x2	x19	x1
05	19.8 x 65.2 x 1.8 cm	1				
06	19.8 x 78.1 x 1.8 cm	1		(49)		
07	20 x 140 x 1.8 cm	1	A05	A06 3.5x18	A09	A19
08	20 x 140 x 1.8 cm	1			7(0)	7(17)
09	19.8 x 29.5 x 1.8 cm	2	$\mid$ $\sim$ x12	2		
10	19.8 x 29.5 x 1.8 cm	3				
11	28.4 x 80 x 0.3 cm	1	_			
12	32.7 x 136.4 x 0.3 cm	1	A10			

### **ASSEMBLY**



# **ASSEMBLY**

