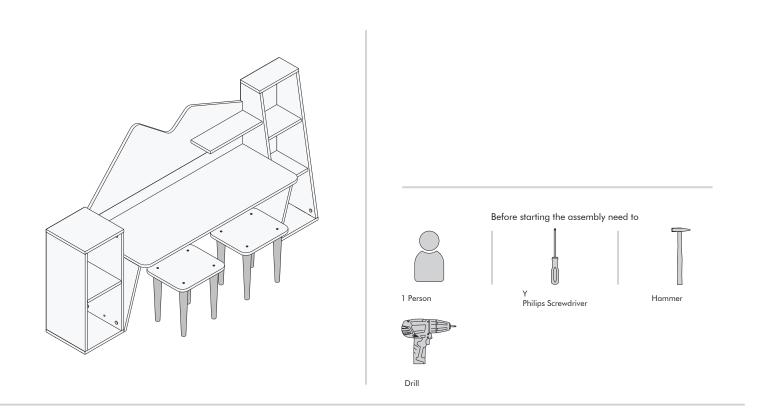
Assembly manual



Dear Customer

This product you have purchased has been subjected to all tests and controls by us before it reaches you. However, your product may have been damaged during transportation or shipped incompletely. Therefore, it is useful to check the current product using the manual before starting the installation. If you encounter a missing or faulty object during the check, define the object using the manual and contact our company. Our officials will provide you with the object you need as soon as possible. You do not need to return the faulty product to our company.

For a successful nstallat on, please prov de the aux I ary tools ment oned above.

Before you start, clean every ex st ng tem w th a damp cloth.

After clean ng the ex st ng parts, arrange them n a su table area accord ng to the r s ze. Meanwh le, be careful not to rub aga nst each other wh le mov ng the p eces and not to h t the corner parts wh le arrang ng them.

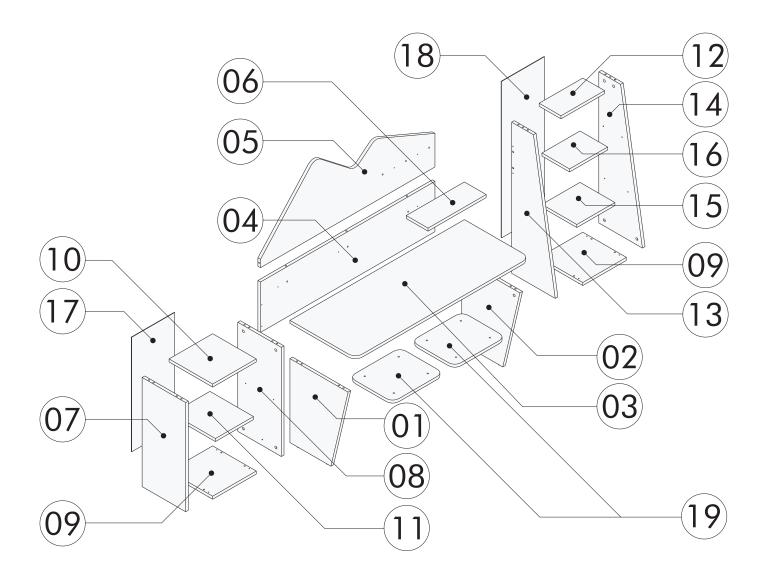
Dur ng nstallat on, carefully rev ew all steps n the manual.

After the nstallat on process s completed, check the ntegr ty of all connect on po nts.

After the assembly, carry the product as 2 people.

Do not expose your product to d rect sunl ght. Keep away from hot and hum d env ronments. Pos t on your product appropriately considering these issues. In add t on, do not load the product with heavy loads that may cause stretching and do not use it outs de of its purpose.

You can contact our company about the top cs you are cur ous about.

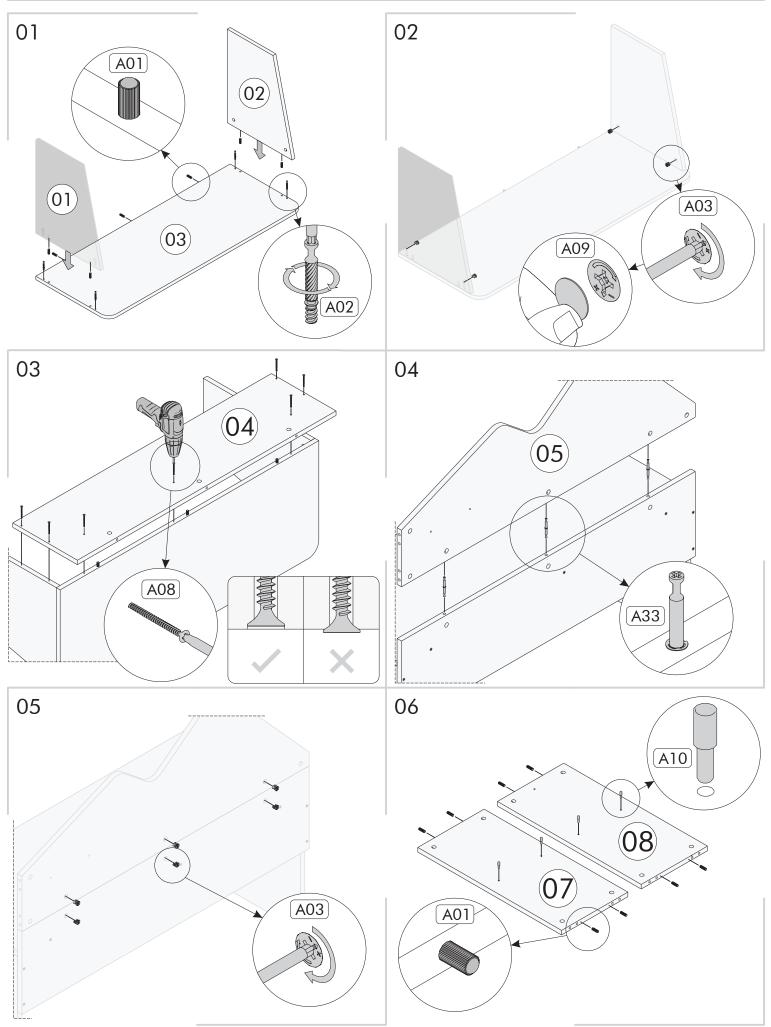


LIST OF PART

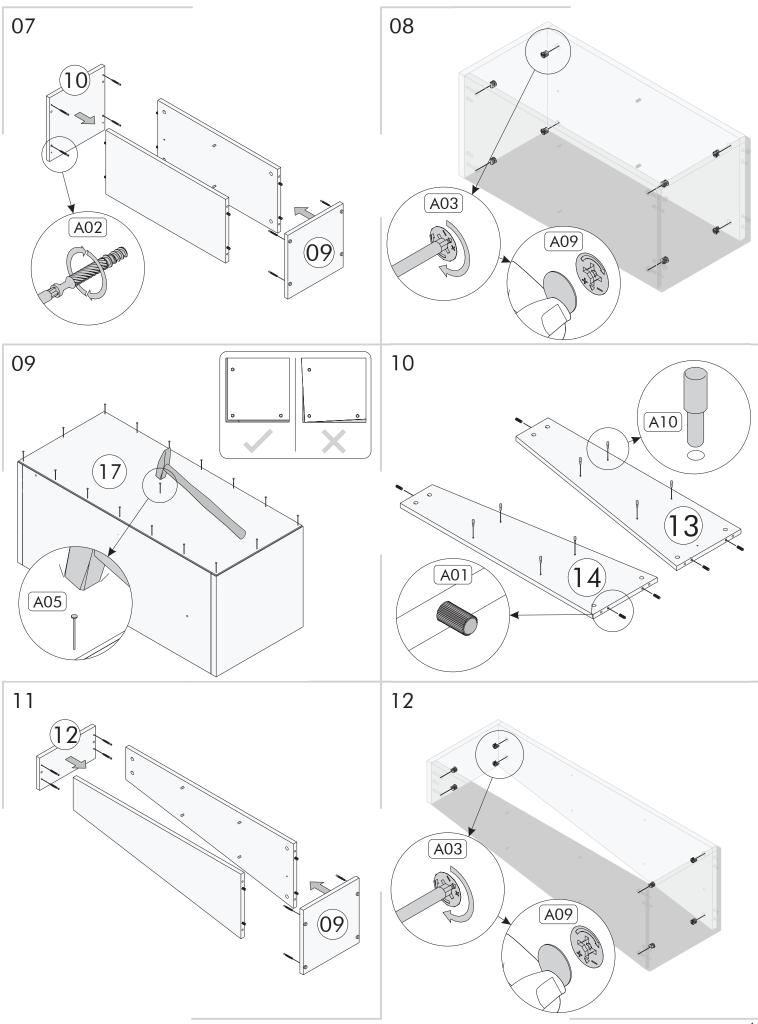
LIST OF ACCESSORY

Code	Ebat / Dimension	Pieces		x26	×2	3 x29	x22
01	40 x 50 x 1.8 cm	1			- Company		\bigcirc
02	40 x 50 x 1.8 cm	1			~		
03	45 x 120 x 1.8 cm	1	A01	Kavela	A02 Mil	A03 Gövde	АО9 Тара
04	30 x 120 x 1.8 cm	1		00	7	0 1	0
05	45 x 120 x 1.8 cm	1		x30	x1	2 [⁸ / ₀] x3	×2
06	15 x 40 x 1.8 cm	1			The second se	0	
07	30 x 65 x 1.8 cm	1		0	G	0	and the second sec
08	30 x 65 x 1.8 cm	1	A05	Arkalık Çivisi	A06 3.5x18	A32 Düz Demir	A07 3.5x30
09	30 x 30 x 1.8 cm	2	7 10 0		, 100	,	
10	30x 30 x 1.8 cm	1		x8	x a	l 📿 x3	x8
11	26.2 x 30 x 1.8 cm	1				- Co	
12	15 x 30 x 1.8 cm	1		0			
13	30 x 90 x 1.8 cm	1	400		A 7 4		A07
14	30 x 90 x 1.8 cm	1	A38 m6x30	A36 Alyan	A33 Çift Taraflı Mil	A87 Ahşap Ayak 28cm	
15	24 x 26.2 x 1.8 cm	1	S.Com	x6	⊂ x1	2	
16	19 x 26.2 x 1.8 cm	1	and the second s				
17	29.6 x 68.2 x 0.3 cm	1		will the second	$\langle \rangle$		
18	29.6 x 93.2 x 0.3 cm	1		(m)	\sim		
19	30 x 35 x 1.8 cm	2	A08	4x50	A10 Raf Pin	ni	

ASSEMBLY



ASSEMBLY



ASSEMBLY

