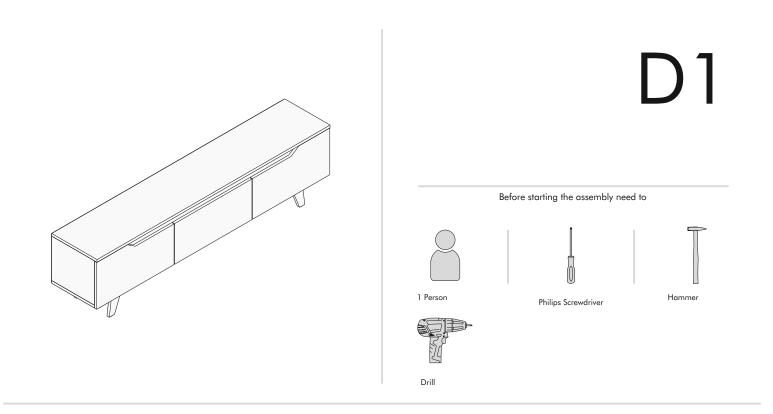
Assembly manual



Dear Customer

This product you have purchased has been subjected to all tests and controls by us before it reaches you. However, your product may have been damaged during transportation or shipped incompletely. Therefore, it is useful to check the current product using the manual before starting the installation. If you encounter a missing or faulty object during the check, define the object using the manual and contact our company. Our officials will provide you with the object you need as soon as possible. You do not need to return the faulty product to our company.

For a successful installation, please provide the auxiliary tools mentioned above.

Before you start, clean every existing item with a damp cloth.

After cleaning the existing parts, arrange them in a suitable area according to their size. Meanwhile, be careful not to rub against each other while moving the pieces and not to hit the corner parts while arranging them.

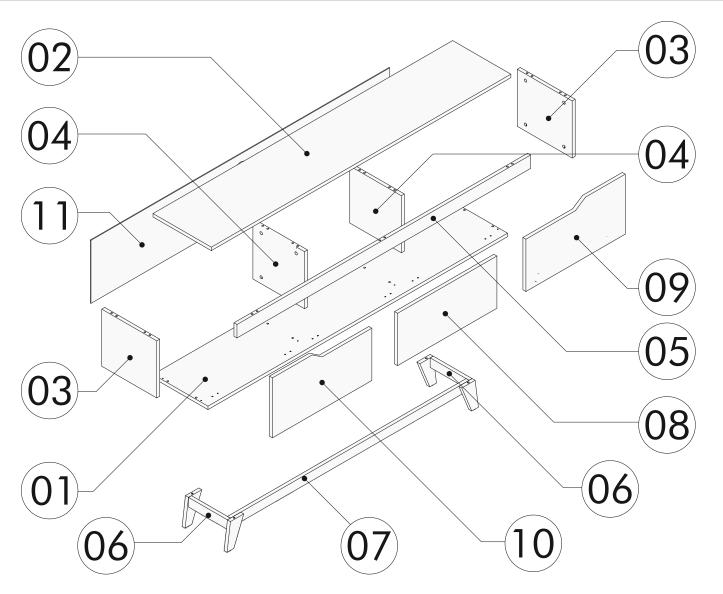
During installation, carefully review all steps in the manual.

After the installation process is completed, check the integrity of all connection points.

After the assembly, carry the product as 2 people.

Do not expose your product to direct sunlight. Keep away from hot and humid environments. Position your product appropriately considering these issues. In addition, do not load the product with heavy loads that may cause stretching and do not use it outside of its purpose.

You can contact our company about the topics you are curious about.

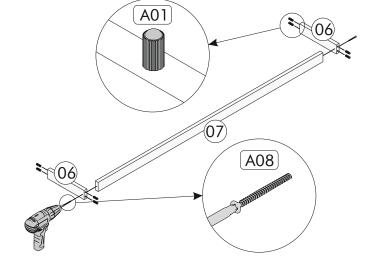


LIST OF PART

Code	Dimension 180 x	Pieces	x31	x19	x19
01	33 x 1.8 cm 180 x	1			
02	35 x 1.8 cm 33 x	1	A01 Kavela	A35 Dübelli Mil	A03 Gövde
03	29.7 x 1.8 cm 31 x	2	x29	×30	×26
04	29.7 x 1.8 cm 176 x	2		O	and the second s
05	70 x 1.8 cm 29 x 5 x	1	А09 Тара	A05 Arkalık Çivisi	A06 3.5x18
06	1.8 cm 143 x 5 x 1.8	2	x6	x6	o x1
07	cm 59.7 x 27.2 x 1.8	1			
08	cm 59.7 x 31.2 x 1.8	1	A12 Menteşe Taban	A13 Menteşe Düz	A19 L Demir
09	cm 59.7 x 31.2 x 1.8	1	x10	x4	
10	cm 179.5 x 33 x 0.3	1	- Mana and a second sec		
11	cm	1	A08 4x50	A74 Ayak	

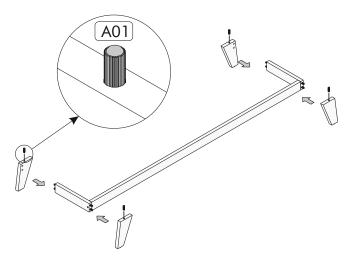
LIST OF ACCESSORY



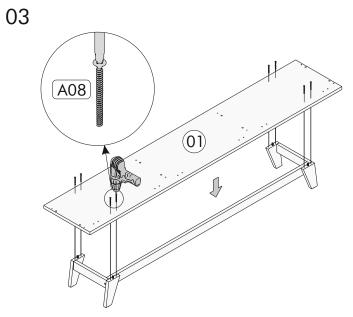


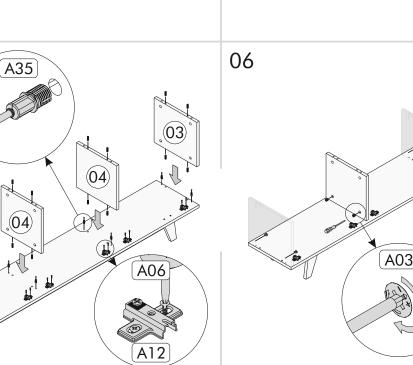
A01

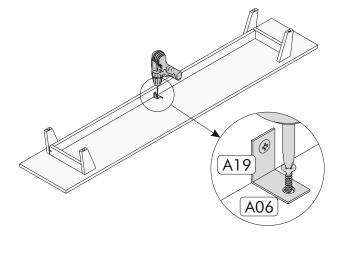
S)

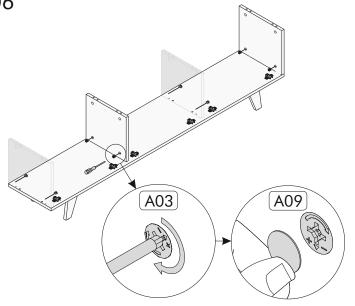


D1





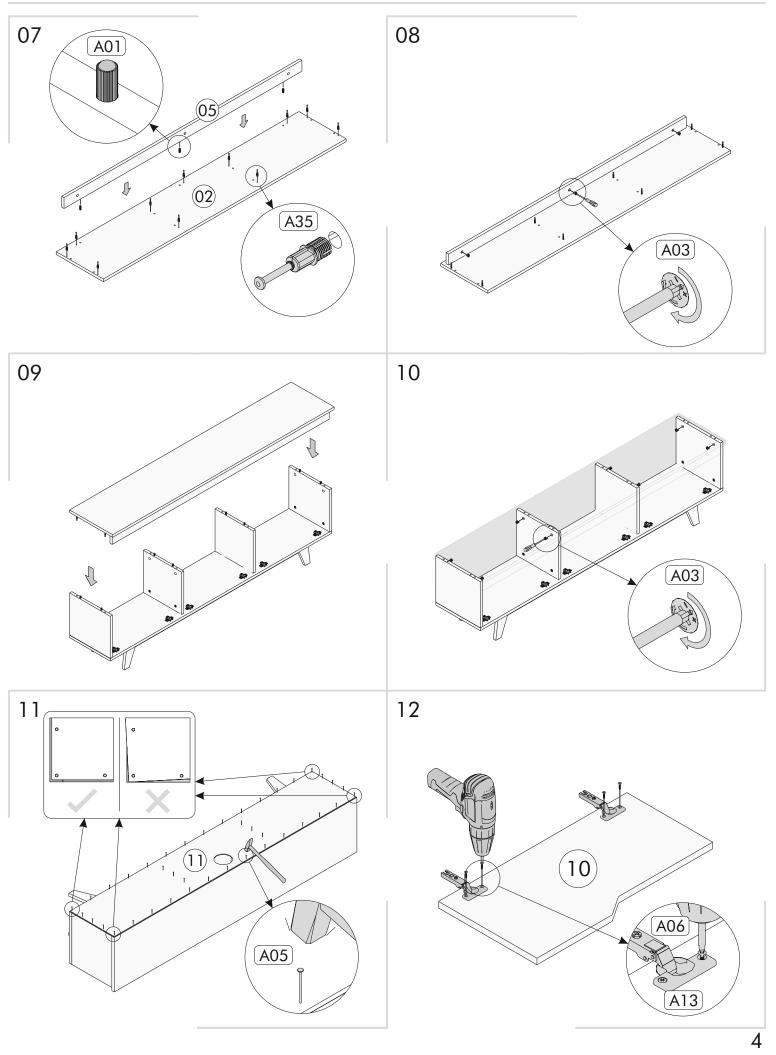




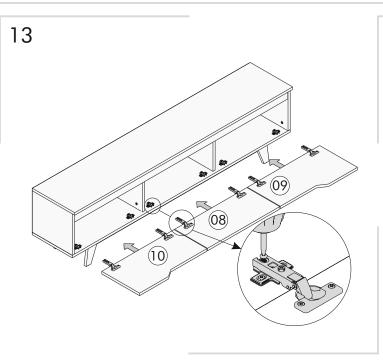


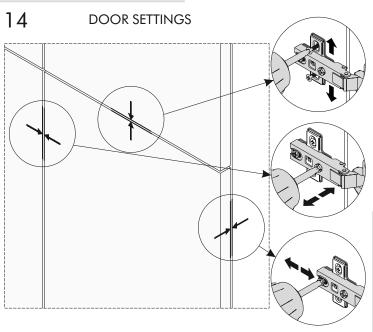
П

D1



ASSEMBLY





D1